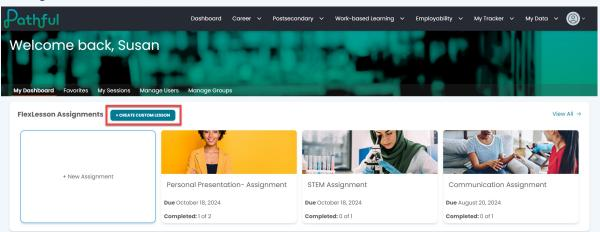
Create a Custom Lesson

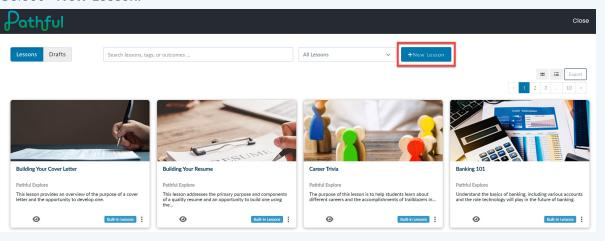
Last Modified on 10/22/2024 1:44 pm EDT

Pathful has many prebuilt lessons that you can assign to learners. You can also create custom lessons if you need them.

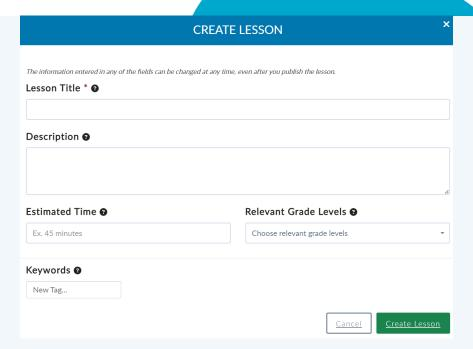
1. From your dashboard, select +Create Custom Lesson.



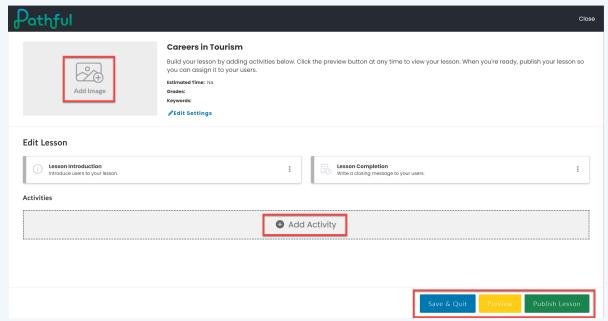
2. Select +New Lesson.



3. Complete the required fields and select Create Lesson.



- 4. Select Add Image to add an image to the lesson.
- 5. Select Add Activity to add various lesson segments.
- 6. Select Save & Quit to save a draft of your lesson.
- 7. Select **Preview** to see how the lesson will look to a learner once published.
- 8. Select **Publish Lesson** after you have completed creating the lesson. Once the lesson is published, it cannot be edited.



9. Select the Close button at the top to return to your dashboard.

